BONANZA WEALTH MANAGEMENT RESEARCH



08th May 2024 Aadhar Housing Finance Ltd. – SUBSCRIBE

Investment Thesis

- Aadhar Housing Finance Ltd. (AHFL) is set to launch its initial public offering (IPO) on May 08, 2024. The Issue size of the AFHL IPO is Rs. 3,000 crs a consisting of a Fresh Issue of Rs. 1,000 crs and an Offer for Sale of Rs. 2,000 crs. The proceeds from the fresh issue are to be utilized for the
 - Meeting future capital requirements towards onward lending.
 - General corporate purposes
- AHFL is a retail-focused HFC focused on the low-income housing segment, serving economically weaker and low-to-middle income customers, who require small ticket mortgage loans. It offers a range of mortgage-related loan products, including loans for residential property purchase and construction; home improvement and extension loans; and loans for commercial property construction and acquisition.
- The company boasts a significant physical footprint with 487 branches (including 109 sales offices) across 20 states and union territories in India (as of Dec 31, 2023). This extensive network, reaching over 10,900 pin codes, positions them for deep customer penetration and facilitates local job creation.

Revenue from business

• During 9MFY24, AHFL has reported a NII of Rs. 949 crs and is tracked to beat the FY23 number. During FY21-FY23, AHFL managed to scale up the NII by 60% to Rs. 977 crs from Rs. 611 crs.

Particulars	FY21	FY22	FY23	9MFY24
NII (Rs. In Crs)	611	777	977	949
NIM (%)	5.8	6.9	8.0	9.0
PAT (Rs. In Crs)	340	445	564	548
AUM (Rs. In Crs)	13,325	14,777	17,223	19,865
RoA (%)	2.6	3.2	3.6	4.2
GNPA (%)	1.1	1.5	1.2	1.4
NNPA (%)	0.7	1.1	0.8	1

- The NII growth was strongly supported by a sustained increase in the NIM which stands at 9.0% in 9MFY24 up from 5.8% at the end of FY21, translating to a jump of 320 bps over the said period.
- AHFL is the largest Affordable Housing Finance company in terms of AUM. As at the end of 9MFY24, the AUM stood at Rs. 19,865 crs of which 57.2% comprises of Salaried Individuals with an average ticket size of Rs. 10 lakhs.
- The management of AHFL has maintained a pristine loan book with a the GNPA/ NNPA of 1.4% / 1, respectively, as on Dec-23. The asset quality is best in class which underscores with robust underwriting and risk management.

ІР	ΟΤ	Detai	16
		Jeta	

Issue Open Date	08 May 2024	
Issue Close Date	10 May 2024	
Price Band (Rs.)	Rs. 300 – Rs. 315	
Issue Size*	Rs. 3,000 crs	
Issue Size (Shares)	9.5 crs	
Market Lot	47 Shares	
Listing Exchanges	NSE / BSE	
Face Value (Rs.)	Rs. 10/-	

* At highest price band

Key Details			
Fresh Issue*	Rs. 1,000 crs		
Issue Type	Book Building		
Book Running Lead Manager	ICICI Securities, Citigroup Global Markets India, Kotak Mahindra Capital, Nomura Financial Advisory and Securities (India) and SBI Capital		
Issue structure	QIB: 50% Non-Institutional: 15% Retail: 35%		
Credit of Shares to Demat Account	14 May 2024		
Issue Listing Date	15 May 2024		

* At highest price band

Key Business Highlights

- Riding the Affordable Wave: AHFL is a leading HFC focused on the low-income housing (ticket size < Rs 1.5 million) segment in India, boasting the largest AUM and net worth among its peers (FY2021-FY2023, Dec-2023). Its Gross AUM grew steadily (~17% YoY), demonstrating its ability to cater to the specific needs of this underbanked segment across urban and semi-urban areas. Government support for affordable housing further strengthens its growth prospects.
- Proven Resilience in Underbanked Housing: The customer-centric model of AHFL leverages its extensive branch network along with a seasoned management team, has delivered consistent performance and industry-leading AUM/net worth (FY21-23, Dec-2023). Its success hinges on catering to the specific needs of the low-income segment with tailored financial solutions, while maintaining robust credit underwriting (incl. internally developed 4pronged model) and collections practices. This ensures portfolio resilience throughout economic cycles.
- Granular Risk Management: AHFL boasts a comprehensive framework for risk identification, mitigation, and monitoring. This includes a robust credit assessment process featuring an internal 4-pronged model that goes beyond traditional methods. Additionally, a clearly defined "risk appetite statement" ensures prudent capital allocation by outlining acceptable risk levels. Specialized underwriting teams cater to salaried and non-salaried customers, enhancing due diligence and tailoring risk mitigation strategies. Regular monitoring across key metrics like capital adequacy, profitability, and asset quality further strengthens their risk management practices.
- Strategic Funding Mix: The company employs a well-diversified funding strategy, utilizing term loans, loan assignments, NCD issuances, NHB refinancing, and subordinated debt from banks and institutions. This approach goes beyond traditional sources, securing cost-effective financing while optimizing capital allocation, funding liquidity, and managing asset-liability mismatches.

Valuation

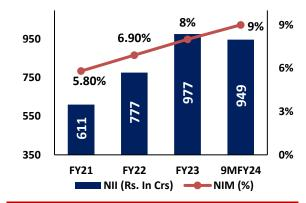
At the upper price band AHFL is valued at 2.6x P/B post issue. When compared to its peers in the housing finance space which are currently available at an average P/B ratio 2.8x. This implies the IPO is prices favorably and offer good value. Additionally, the leadership position, robust risk management, strong management team and sector tailwind induce more confidence about the company.

Considering the above we are assigning a "**SUBSCRIBE**" rating to the IPO of AHFL. Investors with a long-term horizon can apply for the IPO.

Risk & Concern

- Depend on accuracy and completeness of information provided by potential borrowers and third-party.
- Strict regulatory environment.
- Interest rate cycle.

Graphs & Charts Figure 1: NII and NIM Trend





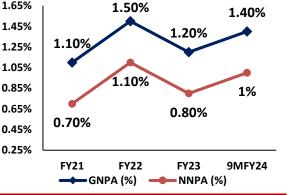


Figure 3: AUM Trend

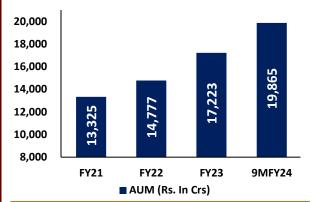
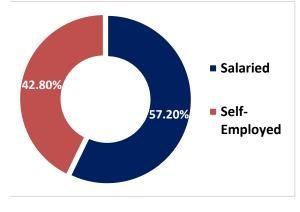


Figure 4: AUM Composition (9MFY24)



Designation Research Analyst

Disclosure: M/s. Bonanza Portfolio Ltd here by declares that views expressed in this report accurately reflect view point with subject to companies/securities. M/s. Bonanza Portfolio Ltd has taken reasonable care to achieve and maintain independence and objectivity in making any recommendations. The Analysts engaged in preparation of this Report or his/her relative: - (a) do not have any financial interests in the subject company mentioned in this Report; (b) do not own 1% or more of the equity securities of the subject company mentioned in this Report; (b) do not own 1% or more of the research report; (c) do not have any material conflict of interest at the time of publication of the Report. The Analysts engaged in preparation of this Report:- (a) have not received any compensation from the subject company in the past twelve months; (b) have not managed or co-managed public offering of securities for the subject company in the past twelve months; (c) have not received any compensation for investment banking or merchant banking or brokerage services from the subject company in the past twelve months; (d) have not received any compensation for products or services other than investment banking or merchant banking or brokerage services from the subject company in the past twelve months; (d) have not received any compensation for products or services other than investment banking or merchant banking or brokerage services from the subject company or other benefits from the subject company or third party in connection with the Report; (f) has not served as an officer, director or employee of the subject company; (g) is not engaged in market making activity for the subject company.

M/s. Bonanza Portfolio Ltd is a registered Research Analyst under the regulation of SEBI, the year 2014. The Regn No. INH100001666 and research analyst engaged in preparing reports is qualified as per the regulation's provision.

Disclaimer: This research report has been published by M/s. Bonanza portfolio Ltd and is meant solely for use by the recipient and is not for circulation. This document is for information purposes only and information / opinions / views are not meant to serve as a professional investment guide for the readers. Reasonable care has been taken to ensure that information given at the time believed to be fair and correct and opinions based thereupon are reasonable, due to the nature of research it cannot be warranted or represented that it is accurate or complete and it should not be relied upon as such. If this report is inadvertently send or has reached to any individual, same may be ignored and brought to the attention of the sender. Preparation of this research report does not constitute a personal recommendation or take into account the particular investment objectives, financial situations, or needs of individual clients. Past performance is not a guide for future performance. This Report has been prepared on the basis of publicly available information, internally developed data and other sources believed by Bonanza portfolio Ltd to be reliable. This report should not be taken as the only base for any market transaction; however this data is representation of one of the support document among other market risk criterion. The market participant can have an idea of risk involved to use this information as the only source for any market related activity. The distribution of this report in definite jurisdictions may be restricted by law, and persons in whose custody this report comes, should observe, any such restrictions. The revelation of interest statements integrated in this analysis are provided exclusively to improve & enhance the transparency and should not be treated as endorsement of the views expressed in the analysis. The price and value of the investments referred to in this report and the income from them may go down as well as up. Bonanza portfolio Ltd or its directors, employees, affiliates or representatives do not assume any responsibility for, or warrant the accuracy, completeness, adequacy and reliability of such information / opinions / views. While due care has been taken to ensure that the disclosures and opinions given are fair and reasonable, none of the directors, employees, affiliates or representatives of M/s. Bonanza portfolio Ltd shall be liable. Research report may differ between M/s. Bonanza portfolio Ltd RAs and other companies on account of differences in, personal judgment and difference in time horizons for which recommendations are made. Research entity has not been engaged in market making activity for the subject company. Research analyst has not served as an officer, director or employee of the subject company. Research analyst have not received any compensation/benefits from the Subject Company or third party in connection with the research report.

M/s. Bonanza Portfolio Ltd at Bonanza House, Plot No. M-2, Cama Industrial Estate. Walbhat Road, Goregaon (E), Mumbai – 400063 Web site: <u>https://www.bonanzaonline.com</u>

Research Analyst Regn No. INH100001666

SEBI Regn. No.: INZ000212137

BSE /NSE/MCX : | CASH | DERIVATIVE | CURRENCY DERIVATIVE | COMMODITY SEGMENT |

| CDSL: | 120 33500 | NSDL: | IN 301477 | | PMS: INP 000000985 | AMFI: ARN -0186